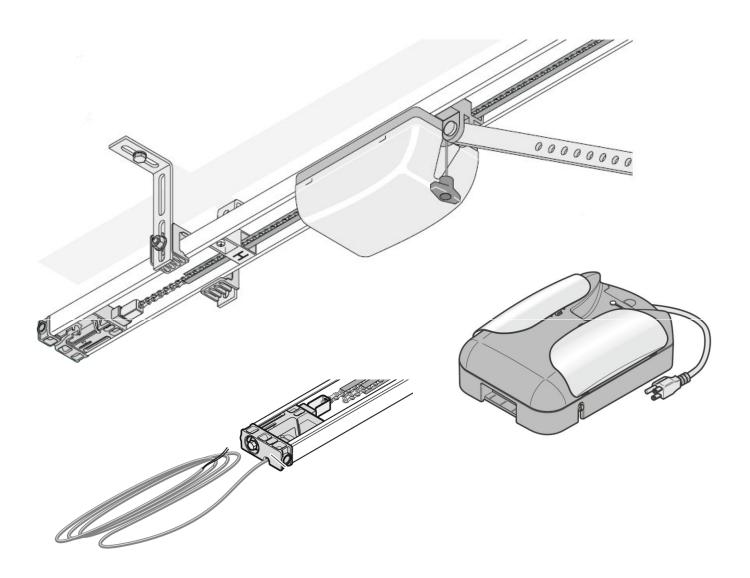


Manual Connector wire no. 913



Connector Wire:

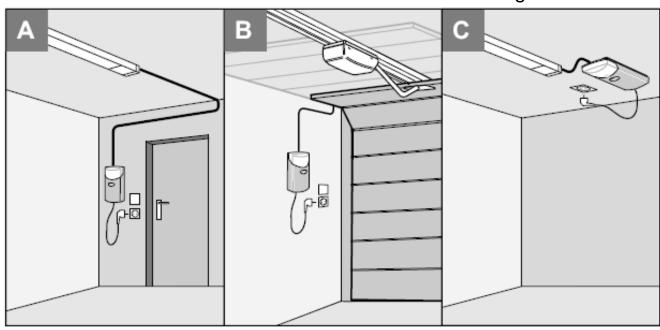
- Allows to detach the head apart from the rail wherever it suits best
- Ideal for small garages or where back beams would be in the way
- -Easy 24 Volt wiring and easy installation without the need of an electrician Standard length is 16' and can be shortened

Mounting options

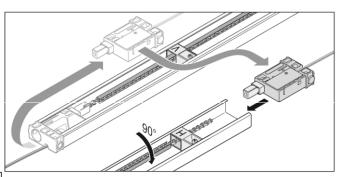
Wall mount back

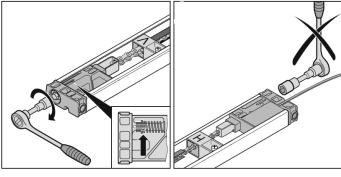
Wall mount front

Ceiling mount



-Assemble opener with connector wire





-Do not tighten the connector wire slide in part

- Install opener. More information about installation: please refer to the manual
- Open opener head housing and mount head to desired location
- Connect red wire to terminal 7 and green wire to terminal 8 on circuit board
- Close opener housing

Please make sure the opener is always unplugged during installation!